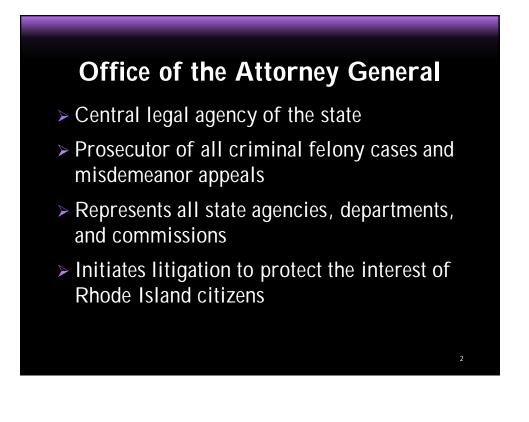
Office of the Attorney General

FY 2014 – FY 2015 Budgets FY 2015 – FY 2019 Capital Budget

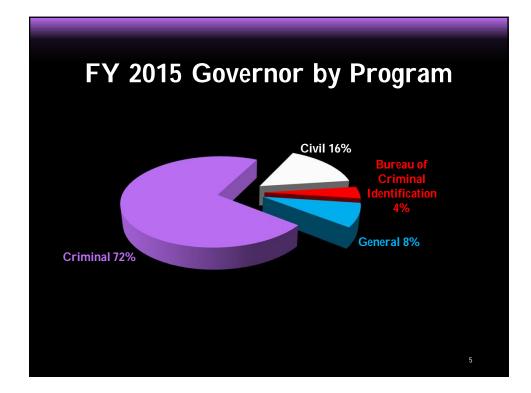
Staff Presentation February 27, 2014



Office of the Attorney General

- > Includes four programs:
 - Criminal Prosecution of felony cases and misdemeanor appeals
 - Civil Lawsuits brought against the state, agencies, boards and commissions
 - Bureau of Criminal Identification Criminal history information, conducts background checks
 - ✤General Administrative Support

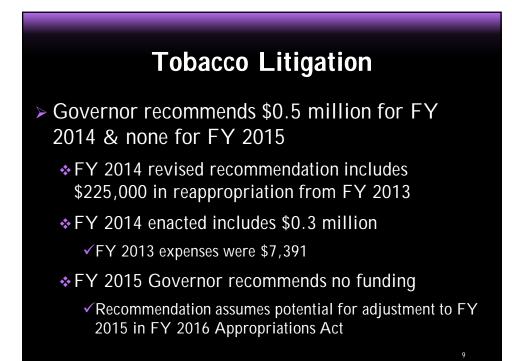
	Enacted vs Recommended				
Y 2014 Enacted	FY 2014 Gov. Rev.	FY 2015 Gov. Rec.	Change to Enacted		
\$23.7	\$24.0	\$23.6	(\$0.1)		
1.6	2.8	1.4	(0.3)		
5.1	16.0	11.2	6.2		
0.1	0.2	0.3	0.3		
\$30.4	\$43.0	\$36.5	\$6.1		
	Enacted \$23.7 1.6 5.1 0.1	Enacted Gov. Rev. \$23.7 \$24.0 1.6 2.8 5.1 16.0 0.1 0.2	EnactedGov. Rev.Gov. Rec.\$23.7\$24.0\$23.61.62.81.45.116.011.20.10.20.3		





Governor's	FY 2015	5 Char	nges
(In Millions)	Gen Rev	Total	FTE
FY 2014 Enacted	\$23.7	\$30.4	233.1
Google Settlement	-	6.0	-
Tobacco Litigation	(0.3)	(0.3)	
Salaries and Benefits	0.2	(0.1)	
Parking Costs	0.1	0.1	
Other Operations		0.2	
Capital Projects		0.3	
Total Change	(\$0.1)	\$6.1	0.0
FY 2015 Governor	\$23.6	\$36.5	233.1





Salaries and Benefits

Staffing Request

Office requested \$2.5 million more than enacted from general revenues for FY 2015

Adds 5.0 new full-time positions

- 2.0 attorneys, 1.0 senior investigator, 1.0 paralegal clerk and 1.0 admin/fingerprint expert
- > Office requested \$0.3 million more than enacted for FY 2014 revised request
 - Restore enacted turnover savings

10

Salaries and Benefits Governor recommends \$23.6 million from all funds for 233.1 full-time positions for FY 2015 \$21.8 million from general revenues \$0.2 million more than enacted, \$2.3 million less than requested No new positions Governor includes \$23.4 million for FY 2014 \$21.4 million from general revenues

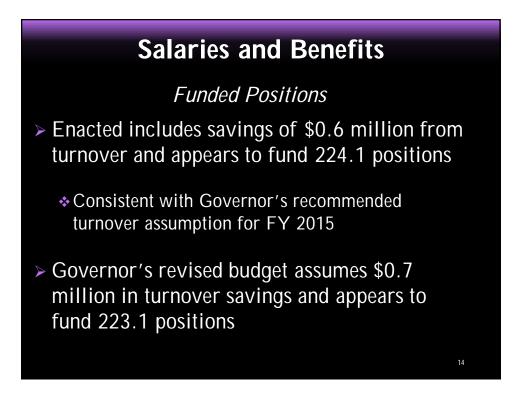
- ✓\$0.2 million less than enacted
- ✓ Additional turnover & statewide medical benefit savings

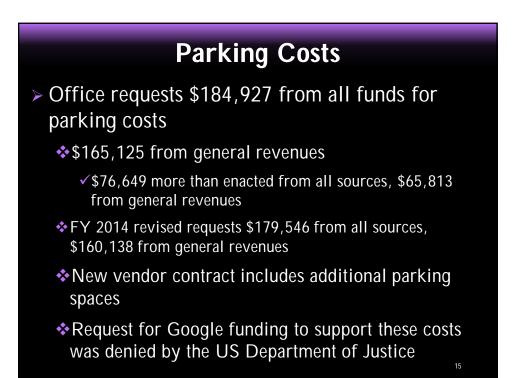
Salaries and Benefits *Staffing* • Sovernor's FY 2015 recommendation is \$0.1 million less than enacted from all sources • \$0.2 million more from general revenues • Offset by \$0.2 million less from federal funds • \$0.1 million from statewide benefit savings • Current service adjustments • Updated benefit rates

Salaries and Benefits

Full-Time Equivalent Positions

Full-Time Positions	FTEs	Chg. To Enacted
Enacted Authorized	233.1	-
FY 2014 Rev. Req.	233.1	-
FY 2015 Request	238.1	5.0
FY 2014 & 15 Governor	233.1	-
FY 2013 Average Filled	226.8	(6.3)
Filled as of February 22	229.1	(4.0)
		13







Other Operations

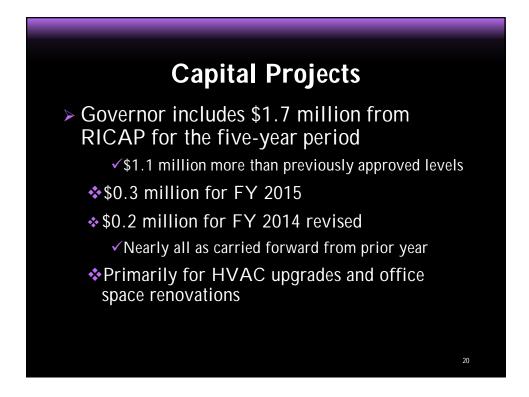
Office requests \$2.5 million from all sources for all other expenses for FY 2015

Fund Source	FY 2014 Enacted	FY 2015 Governor	Change to Enacted
General Revenues	\$1,689,580	\$1,674,529	(\$15,051)
Federal Funds	248,261	193,959	(54,302)
Restricted Receipts	307,107	591,998	284,891
Total	\$2,244,948	\$2,460,486	\$215,538

Other Operations General Revenues				
<u>Items</u>	<u>FY 2015</u> Governor	<u>Chg. to</u> enacted	<u>Chg. to</u> request	
Building maintenance & repairs	\$ 243,008	\$ (2,131)	\$ (17,260)	
Utilities	\$ 143,045	\$ 9,410	\$ (4,324)	
Subscriptions & dues	\$ 133,725	\$ 11,313	\$ (4,012)	
Records management	\$ 124,879	\$ 24,644	\$ (6,440)	
Witness Protection	\$ 82,188	\$ (342)	\$ (29,564)	

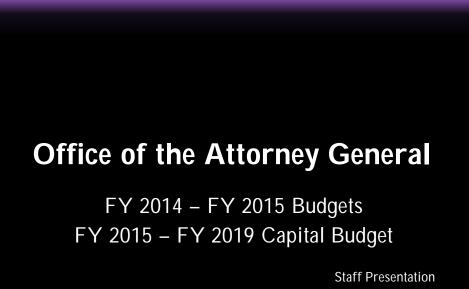
Other Operations Other Funds

Budget Items	FY 2015 Governor	<u>Chg. to</u> enacted	Chg. to request
Civil Division database system	\$ 250,000	\$ 240,259	\$ -
Background Check Grant	\$ -	\$ (180,969)	\$ -
Federal funds shifted from personnel – use not specified	\$ 143,003	\$ 143,003	\$ 143,003
			10



Capital Projects

- > Funds for:
 - HVAC system upgrades
 - ✤ General interior renovations
 - * Elevator and security system upgrades
 - * Exterior re-pointing of the building
 - * Building's piping infrastructure upgrades



Staff Presentation February 27, 2014